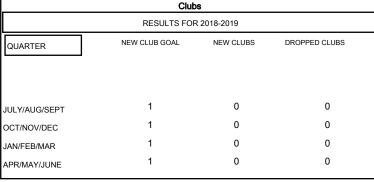


MONTHLY MEMBERSHIP PROGRESS REPORT

District 25 G

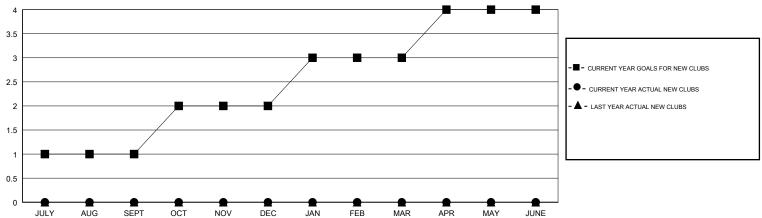
Results as of: 04/30/2019

GMT: STEVE ANTON LOCATION INDIANA GMT CA Clubs Members RESULTS FOR 2018-2019 RESULTS FOR 2018-2019

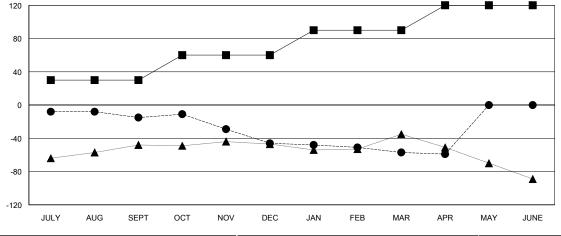


| Members | | | | | | |
|-----------------------|---------------------------|-------------------------|--|--|--|--|
| RESULTS FOR 2018-2019 | | | | | | |
| QUARTER | MEMBER GROWTH NET GOAL | MEMBER GROWTH ACTUAL | DROPPED MEMBERS ACTUAL (including transfers) | | | |
| JULY/AUG/SEPT | 30 | 16 | 28 | | | |
| OCT/NOV/DEC | 30 | 24 | 52 | | | |
| JAN/FEB/MAR | 30 | 12 | 17 | | | |
| APR/MAY/JUNE | 30 | 11 | 10 | | | |

GOALS AND ACTUAL NEW CLUBS CUMULATIVE







| - MEMBER GROWTH NET GOAL |
|---------------------------------|
| MEMBER GROWTH ACTUAL |
| ▲ - LAST YEAR MEMBERSHIP ACTUAL |
| |

| DROPPED CLUBS: 0 | | 23 NE |
|------------------|-----|----------|
| DROPPED MEMBERS | | |
| DECEASED | 23 | CL |
| CLUB CANCELLED | 0 | ME |
| OTHER | 84 | |
| TOTAL | 107 | |

| 23 CLUBS OF 51 ADDED 1 OR MORE | |
|--------------------------------|--|
| NEW MEMBERS | |
| | |
| | |
| | |

| CLICK HERE FOR CUMULATIVE |
|---------------------------|
| <u> </u> |
| MEMBERSHIP DATA |
| |
| MEMBERSHIP DATA |
| |

| GENDER DISTRIBUTION | | | | |
|--|--------------|--|--|--|
| MALE | 987 (70.35%) | | | |
| FEMALE | 416 (29.65%) | | | |
| Women Percentage Fiscal Year Goal: 20% | | | | |
| | | | | |

TOTAL FAMILY UNIT MEMBERS 320

FAMILY MEMBERS PAYING HALF 162

DUES